Example #3: Gwyneddh's Locs and Two-Step Black



Gwyneddh has dark brown hair braided into locs. She prefers that her locs be blue-black, so she has her hair dyed with the two step henna-indigo process every six months or so, when her natural brunette has begun to show. Ancient Sunrise® henna will make her locs stronger and glossier; they will weather and break less so they'll grow longer.

Gwyneddh will need about 600g of Ancient Sunrise® Henna for African Hair powder mixed into paste, and 600g of Ancient Sunrise® Zekhara Indigo powder. These two products are more finely sifted than the other powders, so they will wash out more easily. Coarsely sifted henna leaves plant residue that is very difficult to rinse from locs.

Since blue-black henna-indigo is a two-step process, Gwyneddh will have to spend one very long day with her stylist, or she'll have to come in two consecutive days. Blue-black is the most difficult color to accomplish with an entirely chemical-free henna-indigo dyeing processes, but the results are safe and beautiful!

<sup>&</sup>lt;sup>1</sup> For a complete description of preparing cassia, see Chapter 7, Mixing and Testing Your Henna Mix

<sup>&</sup>quot;Ancient Sunrise® Henna for Hair," Chapter 11, Henna for Relaxed and Natural Hair Copyright © 2015 Catherine Cartwright-Jones PhD TapDancing Lizard® LLC <a href="www.mehandi.com">www.hennaforhair.com</a> <a href="www.hennaforhair.com">www.hennaforhair.com</a> <a href="www.hennaforhair.com">www.hennaforhair.com</a>

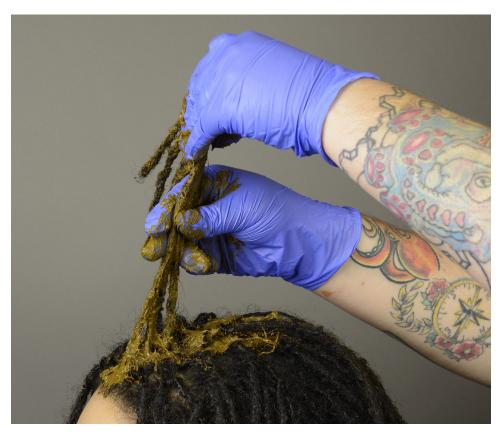
The amount of henna and indigo paste required to dye Gwyneddh long locs weighs more than two pounds. That is a lot of weight to have on one's head for the several hours dyeing process. Gwyneddh will need to make sure she has a comfortable place to lie down and take a nap so she doesn't have a sore neck and a headache.



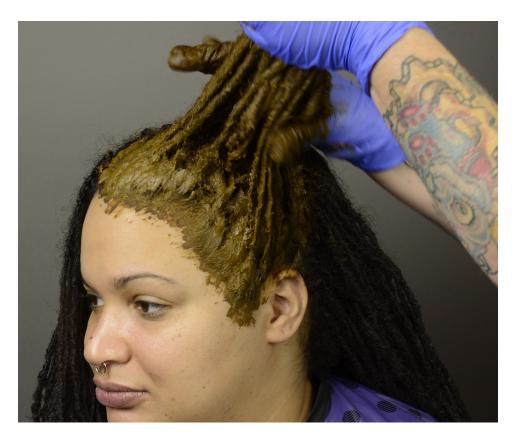
Ancient Sunrise® henna helps Gwyneddh's locs grow rapidly and long. It's been a while since she last dyed her hair with Ancient Sunrise® henna and indigo; the hair near her roots is more brunette, and the tips which have been dyed before are glossier and blacker.



Melissa mixes Ancient Sunrise® henna the night before Gwyneddh² comes in for her first of two sessions. Since Gwyneddh has her locs tightened every month, sectioning is simple: the sections are already there! Melissa pulls out a few locs at a time, and pushes henna into the locs, down to the scalp, and out to the tips.



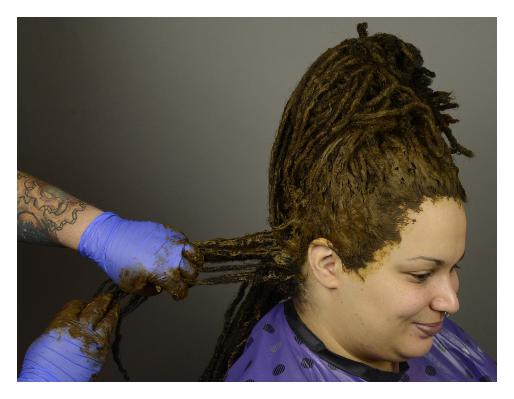
<sup>&</sup>lt;sup>2</sup> For a complete description of preparing cassia, see Chapter 7, Mixing and Testing Your Henna Mix



Melissa continues to apply paste to Gwyneddh's locs, making sure that every loc is completely saturated with henna paste. Neither henna nor indigo leave a dark or long lasting stain on foreheads and ears; just wipe away the excess paste with a wet washrag.



"Ancient Sunrise® Henna for Hair," Chapter 11, Henna for Relaxed and Natural Hair Copyright © 2015 Catherine Cartwright-Jones PhD TapDancing Lizard® LLC <a href="www.mehandi.com">www.mehandi.com</a> <a href="www.hennaforhair.com">www.hennaforhair.com</a> <a href="www.hennaforhair.com">www.hennaforhair.com</a>



Melissa continues to apply henna to all of Gwyneddh's locs, then wraps plastic wrap around her mound of locs to keep the henna paste moist. The henna paste is kept in the locs for four hours, then shampooed and rinsed completely clean. The hennaed locs had auburn highlights.



"Ancient Sunrise® Henna for Hair," Chapter 11, Henna for Relaxed and Natural Hair Copyright © 2015 Catherine Cartwright-Jones PhD TapDancing Lizard® LLC <a href="www.mehandi.com">www.mehandi.com</a> <a href="www.hennaforhair.com">www.hennaforhair.com</a> <a href="www.hennaforhair.com">www.hennaforhair.com</a>



The next day, Melissa prepares Ancient Sunrise® indigo paste to apply to Gwyneddh's locs. She mixes 100g of Ancient Sunrise® Zekhara indigo at a time with water, so the paste will not oxidize as she works.<sup>3</sup> Indigo is ready as soon as it's mixed; indigo may lose its ability to stain in twenty minutes when exposed to the air.

Melissa applies indigo paste exactly the same way as she applied the henna, working through the locs, from scalp to tips, pushing and pressing indigo paste into every loc. This will require a total of 600g of dry indigo powder, mixed with water. When every loc is completely covered, Melissa wraps all of Gwyneddh's locs with plastic wrap.



After letting the indigo paste sit in her hair for two hours, Gwyneddh's hair is shampooed and rinsed.

<sup>&</sup>lt;sup>3</sup> For complete instructions about mixing Ancient Sunrise® indigo, see chapter 7

"Ancient Sunrise® Henna for Hair," Chapter 11, Henna for Relaxed and Natural Hair Copyright © 2015 Catherine

Cartwright-Jones PhD TapDancing Lizard® LLC <a href="www.mehandi.com">www.mehandi.com</a> <a href="www.hennaforhair.com">www.hennaforhair.com</a> <a href="www.hennaforhair.c



Now Gwyneddh's hair is perfect blue-black and beautiful.

At present, Gwyneddh does the henna-indigo two-step process every six months, roots to tip because her roots are not very visible. When she begins to go gray, she may decide to do her roots more frequently and the full length only once a year.

## Ancient Sunrise® Henna for Hair Chapter 11, Henna for Relaxed and Natural Hair

Copyright © 2015 Catherine Cartwright-Jones PhD

Cover Graphic by Alex Morgan

Published by TapDancing Lizard® LLC

339 Tallmadge Rd. Kent, Ohio, 44240

## Terms of Service: Creative Commons: Attribution-NonCommercial-NoDerivs 3.0 Unported

You are free to **Share**, to copy and redistribute this material in any medium or format under the following terms. The licensor cannot revoke these freedoms **as long as you follow the license terms.** 

**Attribution** - You must give <u>appropriate credit</u> and provide a link to the license. You may do so in any reasonable manner, but not in any way that suggests the licensor endorses you or your use.

**Non-Commercial** - You may not use this material for <u>commercial purposes</u>.

**No-Derivatives** - If you <u>remix</u>, <u>transform</u>, <u>or build upon</u> the material, you may not distribute the modified material in any form or by any means.

For further information on henna and hair, please visit www.hennaforhair.com

To purchase henna, please visit www.mehandi.com

HELP DESK AND ORDER DESK: call 330-673-0600 or toll-free 855-MEHANDI